

HIGH CLASS AESTHETICS AND HIGH STANDARD QUALITY



CUSTOMIZABLE
More flexible customization services, providing designers with a full range of matching

CUSTOMIZABLE

100% IMPORTED FROM ITALY

Better Italian imported dry granular after polishing.





MORE NATURAL
More artistic composition of natural art and decorative space art.

MORE NATURAL

LIGHTER AND GRACEFUL 6mm thick is 15KG/m², 9mm thick is 22KG/m², 12mm thick is 30KG/m²

ONE PIECE TO THE TOP UNIVERSAL WALL AND FLOOR FULL CASE LANDING

3000X1000 / 118" X 40"

- **2700X1200** / 108" X 48"

1200X1200 / 48" X 48"





























LUXURY STONE

SIZE: 2700X1200MM 108" X 48"

NANOTECH POLISHED / SATIN(MATT)

THICKNESS: 6MM 1/4"




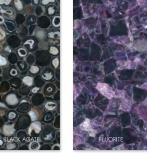












































































































DOLOMIT







SANDY GREY CREAM





SOLID COLOR












































POETIC WHITE

SINTERED STONE, WITH ITS EXCELLENT PHYSICAL PROPERTIES, HAS BECOME A NEW STAR OF ENVIRON-MENTAL PROTECTION MATERIALS.

HIGH HARDNESS, IMPACT RESISTANCE, STRONG WEAR RESISTANCE, EASY TO CLEAN

Sintered Stone produced by high temperature and high pressure has a Mohs hardness of more than 6, and its scratch resistance and wear resistance can be directly tested with a steel knife for scratches. It is well to known and widely used for kitchen countertop because it is scratch-resistant and difficult for ordinary knives to damage the surface, also it is resistant to any type of chemical detergent.

HIGH TEMPERATURE RESISTANCE, ANTI-PENETRATION, ACID AND ALKALI CORROSION RESISTANCE, UV PROTECTION

The fire resistant coefficiency of Sintered Stone reaches A1 level of non-combustibility; the safety is high; the water absorption rate is low as 0.005%; the product doesn't deform and fade, and it is hardly affected by changes of outside temperature.

100% NATURAL AND RECYCLABLE MATERIALS

Sintered stone saves more than 60% of raw material resources, reduce more than 50% comprehensive energy consumption and more than 80% exhaust emissions. So it is non-oxicand non-radiation, NSF certified, and can be in direct contact with food.

EASY TO CUT AND INSTALL, ANTI-BENDING

It is easy to cut into different size and recombine into different paving forms, which can save more labor costs and time. There are various paving construction methods, which can effectively shorten the construction period.













WHITE STONE

SIZE: 3200X1600MM 126" x 63" THICKNESS: 6/12MM 1/4" 1/2"
NANOTECH POLISHED / SOFT / SATIN(MATT)




































MARBLE

SIZE: 3200X1600MM 126" x 63" THICKNESS: 6/12MM 1/4" 1/2" NANOTECH POLISHED / SOFT / SATIN(MATT)


































LUXURY STONE

SIZE: 3200X1600MM 126" x 63" THICKNESS: 6MM 1/4" NANOTECH POLISHED

















SIZE: 3200X1600MM 126" x 63"

THICKNESS: 6/12MM 1/4" 1/2"





































THICKNESS: 6/12MM 1/4" 1/2"

NANOTECH POLISHED / SATIN(MATT)































INFINITE TEXTURE CONTINUITY Only Specific Designs of 3200x1600mm







